
SNO **GEM®** Raising the Bar in Snow Retention

CUT SHEET

Deck Mount Snow Retention System

For Slate, Tile & Shingle Roof Systems





Overview

Mechanically fastened baseplate with factory-welded vertical bracket for virtually any slate, tile and shingle roof system, ensuring the strongest attachment. Optional angled vertical bracket to match the steepest of roof slopes.

Applications

For Slate, Tile & Shingle Roof Systems.

Colors/Finishes

Standard or Custom Colors Available in Powder Coating or Kynar Finish.

Materials

Manufactured in Stainless Steel or Brass.

Recommended Accessory



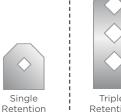
Use our Barricade Plate™ to Reduce Melting Snow & Ice From Sliding Underneath the Bar.

Available in Square or Round Retention Bar Systems.

Custom Configurations

Each Deck Mount Bar System offers a wide variety of roofing system attachments that are mechanically fastened to the roof's deck, available in either a single, double, or triple bar support using either a 1", 2", square or round retention bar.





2" Square Retention Bar

Triple Double Retention Retention Bar Bar

Bar

Single Retention Bar

Bar

1" Round Retention Bar

Double

Retention


Bar

Bar

Triple

. Retention

Bar





Bar

*Seller assumes no responsibility for the warranty. Check your roof manufacturer's warranty information before installation.

4800 Metalmaster Way, McHenry, IL 60050 | www.snogem.com | info@snogem.com Phone: 815-477-4367 | Toll-Free: 888-SNO-GEMS (766-4367) | Fax: 815-455-4367