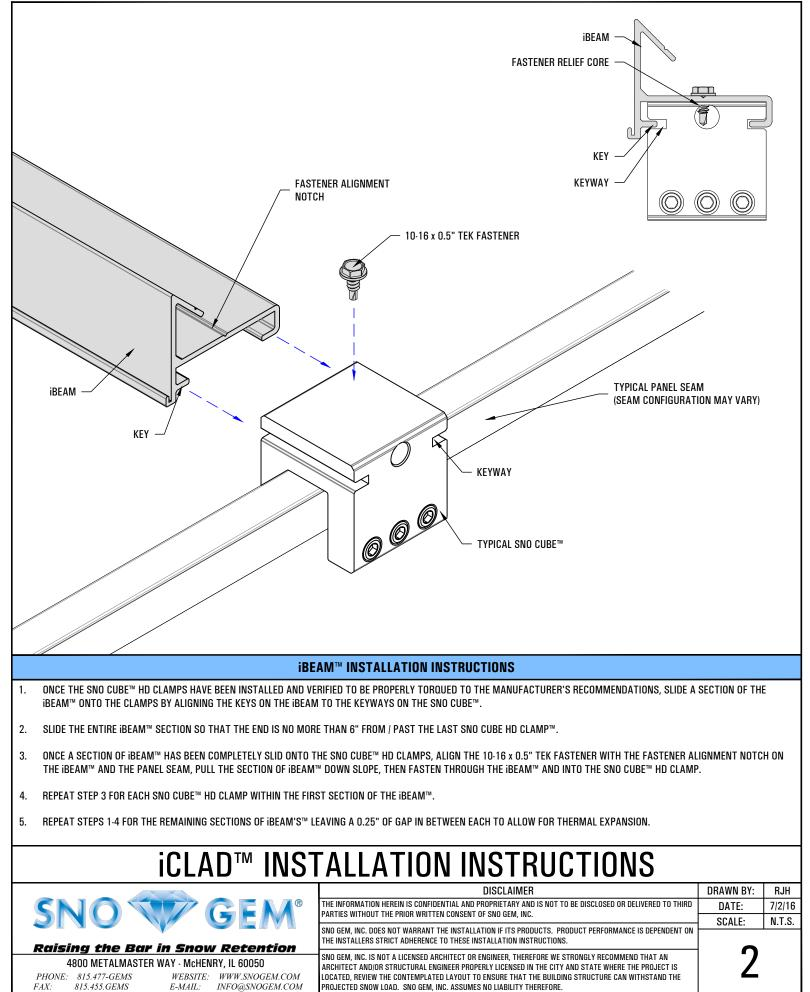


5. VERIFY THAT THE SNO CUBE™ HD CLAMP IS SECURE, STRAIGHT AND LEVEL, THEN REPEAT STEPS 2-5 FOR REMAINING CLAMPS. BE SURE TO FOLLOW THE ARCHITECT'S AND/OR ENGINEER'S REQUIRED SPACING AND/OR LAYOUT, INCLUDING THEIR ADJUSTMENTS FOR FIELD CONDITIONS, IF ANY. (A RECOMMENDED LAYOUT IS FURNISHED BY SNO GEM, INC. ONLY UPON WRITTEN REQUEST)

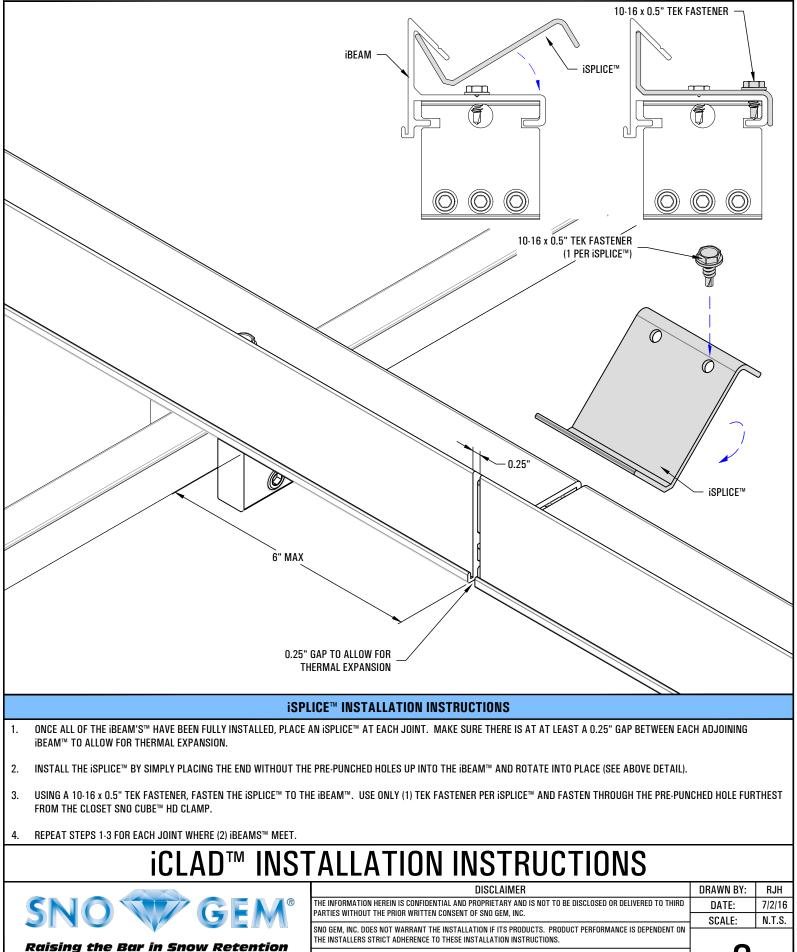
# **iCLAD™ INSTALLATION INSTRUCTIONS**

SNO V GEM	DISCLAIMER	DRAWN BY:	RJH
	THE INFORMATION HEREIN IS CONFIDENTIAL AND PROPRIETARY AND IS NOT TO BE DISCLOSED OR DELIVERED TO THIRD	DATE:	7/2/16
	PARTIES WITHOUT THE PRIOR WRITTEN CONSENT OF SNO GEM, INC.	SCALE:	N.T.S.
	SNO GEM, INC. DOES NOT WARRANT THE INSTALLATION IF ITS PRODUCTS. PRODUCT PERFORMANCE IS DEPENDENT ON THE INSTALLERS STRICT ADHERENCE TO THESE INSTALLATION INSTRUCTIONS.		
4800 METALMASTER WAY - McHENRY, IL 60050	SNO GEM, INC. IS NOT A LICENSED ARCHITECT OR ENGINEER, THEREFORE WE STRONGLY RECOMMEND THAT AN Architect and/or structural engineer properly licensed in the city and state where the project is		
PHONE: 815.477-GEMS WEBSITE: WWW.SNOGEM.COM FAX: 815.455.GEMS E-MAIL: INFO@SNOGEM.COM	LOCATED, REVIEW THE CONTEMPLATED LAYOUT TO ENSURE THAT THE BUILDING STRUCTURE CAN WITHSTAND THE PROJECTED SNOW LOAD. SNO GEM, INC. ASSUMES NO LIABILITY THEREFORE.		

### \*\*\* iCLAD<sup>™</sup> INSTALLATION INSTRUCTIONS \*\*\*



## **\*\*\* iCLAD™ INSTALLATION INSTRUCTIONS \*\*\***



 Raising the Bar in Snow Retention

 4800 METALMASTER WAY · McHENRY, IL 60050

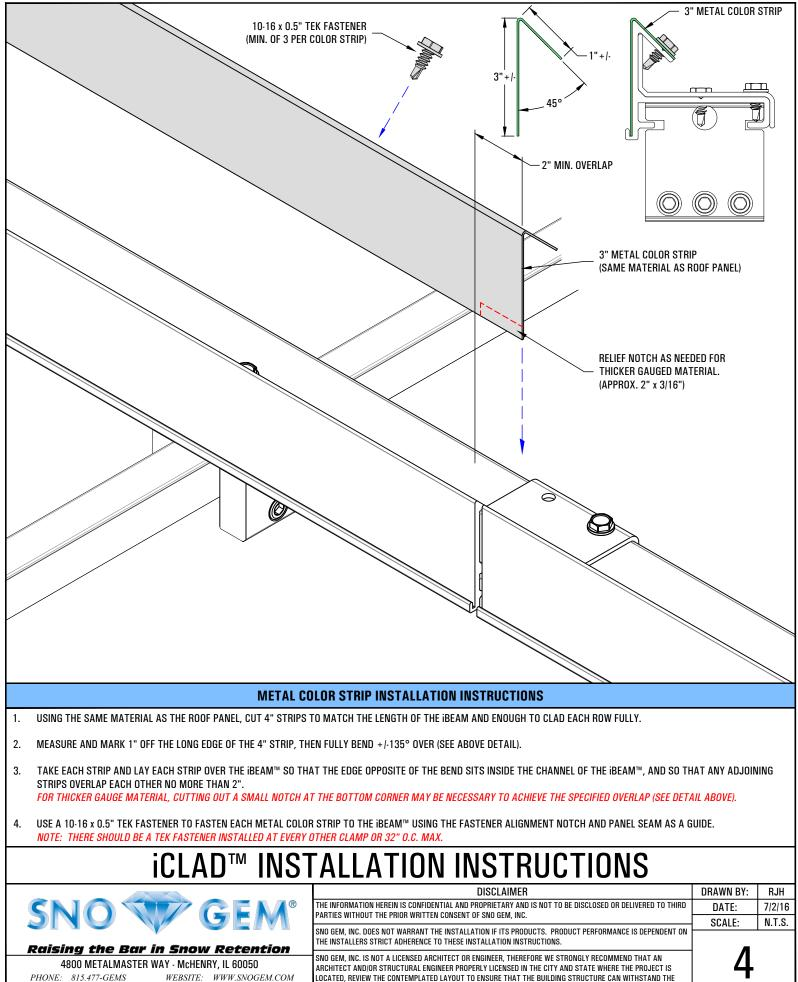
 PHONE:
 815.477-GEMS

 WEBSITE:
 WWW.SNOGEM.COM

 FAX:
 815.455.GEMS

 E-MAIL:
 INFO@SNOGEM.COM

#### \*\*\* iCLAD<sup>TM</sup> INSTALLATION INSTRUCTIONS \*\*\*



PROJECTED SNOW LOAD. SNO GEM, INC. ASSUMES NO LIABILITY THEREFORE.

815.455.GEMS

FAX:

E-MAIL:

INFO@SNOGEM.COM

## **\*\*\* iCLAD™ INSTALLATION INSTRUCTIONS \*\*\***

